Effective elastic moduli of polymer bonded explosives from finite

element simulations

Biswajit Banerjee* and Daniel O. Adams

Dept. of Mechanical Engineering, University of Utah,

50 S Central Campus Drive, Salt Lake City, UT 84112, USA.

Submitted to : Composites Science and Technology

December 22, 2002

^{*}Corresponding author. E-mail: banerjee@eng.utah.edu Fax: (801)-585-9826

Abstract

Finite element analysis has been used successfully to estimate the effective properties of many types of composites. The prediction of effective elastic moduli of polymer-bonded explosives provides a new challenge. These particulate composites contain extremely high volume fractions of explosive particles (> 0.90). At room temperature and higher, the Young's modulus of the particles can be 20,000 times that of the binder. Under these conditions, rigorous bounds and analytical approximations for effective elastic properties predict values that are orders of magnitude different from the experimental values. In this work, an approach is presented that can be used to predict three-dimensional effective elastic moduli from two-dimensional finite element simulations. The approach is validated by comparison with differential effective medium estimates and three-dimensional finite element simulations. The two-dimensional finite element approach has been used to determine the properties of models of polymer bonded explosives and PBX 9501 in particular, containing high volume fractions of circular and square particles with high modulus contrasts. Results show that estimates of effective elastic properties from two-dimensional finite element calculations are close to the values predicted by the differential effective medium approach for a large range of volume fractions and modulus contrasts. Two- and three-dimensional finite element estimates for volume fractions from 0.70 to 0.90 and found not to differ considerably. Simulations of models of polymer bonded explosives and PBX 9501 show that the microstructure, the amount of discretization, and the type of element used play a considerable role in determining the value predicted by finite element simulations. The effective elastic moduli of PBX 9501 predicted by finite element calculations can vary from 200 MPa to 10,000 MPa depending on the microstructure and level of discretization used. The results also suggest that if a microstructure can be found that accurately predicts the elastic properties of PBX 9501 at a certain temperature and strain rate, then the same microstructure can be used to predict elastic properties at other temperatures and strain rates.

Keywords : particle-reinforced composites, microstructure, modeling, elastic properties

1 Introduction

Experimental determination of the mechanical properties of polymer-bonded explosives (PBXs) is hazardous and highly expensive. An alternative to experimentation is the determination of material properties using micromechanics

methods. However, rigorous bounds and analytical approaches predict values of elastic modulus that are orders of magnitude different from the experimental values. Hence, detailed numerical simulations are required for the prediction of effective properties of PBXs. The goal of this work is to investigate if the elastic properties of PBXs can be determined using finite element analyses of PBX microstructures.

PBXs are particulate composites containing explosive particles and a rubbery binder. The particle size distributions in these materials and the mechanical properties of the constituents are required prior to finite element simulations of the microstructure of these materials. The size distribution of the explosive particles in PBXs can be obtained experimentally. The mechanical properties of the particles can be determined from molecular dynamics simulations. Mechanical testing of the rubbery binder does not involve any risk of explosion. Hence, mechanical properties of the binder can be determined from laboratory tests.

The major challenges involved in finite element modeling of PBXs are the high volume fraction of particles in PBXs ($f_p > 0.90$) and the high modulus contrast between particles and binder ($E_p/E_b = 10,000$ to 20,000) at and above room temperature and at low strain rates. Because of the high volume fractions, microstructures are difficult to generate and even more difficult to digitize from micrographs. In addition, the high modulus contrast leads to large stress concentrations at the interface of particles and the binder. These stress concentrations cannot be simulated adequately without a high degree of mesh discretization. Hence, three-dimensional finite element models of these materials require considerable computational power.

In this work, a procedure is outlined whereby two-dimensional finite element simulations can be used to estimate the three-dimensional elastic moduli. In order to verify the accuracy of the approach, finite element estimates on unit cells containing circular particles are compared with differential effective medium estimates [1, 2] of effective elastic moduli for a wide range of volume fractions and modulus contrasts. Two-dimensional finite element estimates for selected microstructures are then compared to three-dimensional estimates for particle volume fractions of 0.70, 0.75 and 0.80.

Next, an appropriate model of PBX 9501 is determined from simulations of manually generated and randomly generated microstructures based on the particle size distribution of PBX 9501. Finite element calculations are then performed on this model to estimate the elastic moduli of PBX 9501 for various temperatures and strain rates. Finally, the estimated moduli are compared with experimental data to gauge the applicability of the approach to polymer

bonded explosives.

2 Finite element approach

Numerical determination of the effective properties of particulate composites involves the calculation of the stress and strain fields for a representative volume element (RVE) that simulates the microstructure of the composite. These stresses and strains are averaged over the volume (V) of the RVE. The effective elastic stiffness tensor C_{ijkl}^{eff} of the composite is calculated from the tensor relation

$$\int_{V} \sigma_{ij} dV = C_{ijkl}^{\text{eff}} \int_{V} \epsilon_{kl} dV, \tag{1}$$

where σ_{ij} are the stresses and ϵ_{ij} are the strains.

The stress-strain relation for the RVE can be written in Voigt notation as

$$\begin{bmatrix} \langle \sigma_{11} \rangle_{V} \\ \langle \sigma_{22} \rangle_{V} \\ \langle \sigma_{33} \rangle_{V} \\ \langle \sigma_{23} \rangle_{V} \\ \langle \sigma_{31} \rangle_{V} \\ \langle \sigma_{12} \rangle_{V} \end{bmatrix} = \begin{bmatrix} C_{11}^{\text{eff}} & C_{12}^{\text{eff}} & C_{13}^{\text{eff}} & 0 & 0 & 0 \\ C_{12}^{\text{eff}} & C_{22}^{\text{eff}} & C_{23}^{\text{eff}} & 0 & 0 & 0 \\ 0 & 0 & 0 & C_{44}^{\text{eff}} & 0 & 0 \\ 0 & 0 & 0 & C_{55}^{\text{eff}} & 0 \\ 0 & 0 & 0 & 0 & C_{55}^{\text{eff}} & 0 \\ 0 & 0 & 0 & 0 & 0 & C_{66}^{\text{eff}} \end{bmatrix} \begin{bmatrix} \langle \epsilon_{11} \rangle_{V} \\ \langle \epsilon_{22} \rangle_{V} \\ \langle \epsilon_{33} \rangle_{V} \\ \langle \epsilon_{33} \rangle_{V} \\ \langle \epsilon_{23} \rangle_{V} \\ \langle \epsilon_{12} \rangle_{V} \end{bmatrix}$$
(2)

where $\langle a \rangle_V$ is the volume average of the quantity a. Equation (2) can also be inverted and written in terms of the

directional Young's moduli, Poisson's ratios and shear moduli as

$$\begin{bmatrix} \langle \epsilon_{11} \rangle_{\mathrm{V}} \\ \langle \epsilon_{22} \rangle_{\mathrm{V}} \\ \langle \epsilon_{33} \rangle_{\mathrm{V}} \\ 2 \langle \epsilon_{33} \rangle_{\mathrm{V}} \\ 2 \langle \epsilon_{23} \rangle_{\mathrm{V}} \\ 2 \langle \epsilon_{12} \rangle_{\mathrm{V}} \end{bmatrix} = \begin{bmatrix} 1/E_{11}^{\mathrm{eff}} & -\nu_{21}^{\mathrm{eff}}/E_{11}^{\mathrm{eff}} & -\nu_{31}^{\mathrm{eff}}/E_{11}^{\mathrm{eff}} & 0 & 0 & 0 \\ -\nu_{12}^{\mathrm{eff}}/E_{22}^{\mathrm{eff}} & 1/E_{22}^{\mathrm{eff}} & -\nu_{32}^{\mathrm{eff}}/E_{22}^{\mathrm{eff}} & 0 & 0 & 0 \\ -\nu_{13}^{\mathrm{eff}}/E_{33}^{\mathrm{eff}} & -\nu_{23}^{\mathrm{eff}}/E_{33}^{\mathrm{eff}} & 1/E_{33}^{\mathrm{eff}} & 0 & 0 \\ 0 & 0 & 0 & 1/G_{23}^{\mathrm{eff}} & 0 & 0 \\ 0 & 0 & 0 & 0 & 1/G_{31}^{\mathrm{eff}} & 0 \\ 0 & 0 & 0 & 0 & 0 & 1/G_{12}^{\mathrm{eff}} \end{bmatrix} \begin{bmatrix} \langle \sigma_{11} \rangle_{\mathrm{V}} \\ \langle \sigma_{22} \rangle_{\mathrm{V}} \\ \langle \sigma_{33} \rangle_{\mathrm{V}} \\ \langle \sigma_{33} \rangle_{\mathrm{V}} \\ \langle \sigma_{33} \rangle_{\mathrm{V}} \\ \langle \sigma_{31} \rangle_{\mathrm{V}} \\ \langle \sigma_{12} \rangle_{\mathrm{V}} \end{bmatrix}$$
(3)

where the directional Young's moduli E_{11}^{eff} , E_{22}^{eff} , and E_{33}^{eff} differ by a small amount from the isotropic Young's modulus E_{eff} . Similarly, the mean of the Poisson's ratios ν_{12}^{eff} , ν_{21}^{eff} , ν_{21}^{eff} , ν_{23}^{eff} , and ν_{32}^{eff} is assumed to be close to the isotropic Poisson's ratio ν_{eff} and the mean of the shear moduli G_{12}^{eff} , G_{23}^{eff} , and G_{31}^{eff} is assumed to be close to the isotropic shear modulus G_{eff} . The bulk mechanical response of a random particulate composite is isotropic. However, the size of a RVE of such a composite that can be simulated numerically is necessarily much smaller than the bulk and may not be isotropic. In this work, it is assumed that the deviation from isotropy of an RVE is small.

The determination of effective isotropic elastic modulus of particulate composites using three-dimensional finite element analysis therefore requires the determination of volume averaged stresses and strains under appropriate boundary conditions. Once these stresses and strains are known for an RVE, equation (3) can be used to determine the effective elastic moduli of the RVE. An investigation into effects of boundary conditions revealed a uniaxial state of stress develops in a RVE when a uniform boundary displacement is applied in one direction and periodicity of boundary displacements is maintained. This means that the effective Young's modulus and Poisson's ratio in a particular direction can be directly computed from equation (3) by applying a uniform displacement in that direction. The effective isotropic Young's modulus and Poisson's ratio can then be calculated by averaging the values obtained in the three orthogonal directions from three simulations. The effective shear modulus can be calculated directly from the effective isotropic Young's modulus and Poisson's ratio.

The estimation of effective elastic properties from three-dimensional simulations is straightforward in principle. However, not only is it difficult to generate RVEs containing high volume fractions of random spherical particles, meshing such three-dimensional RVEs is nontrivial. Even if RVEs can be generated and meshed, solution of the finite element system of equations can be prohibitive in terms of computational cost. A two-dimensional approach is described below that requires relatively little computational expense. This approach can be used to arrive at reasonable estimates of three-dimensional effective properties of particulate composites.

In the two-dimensional simulations of particulate composites performed in this study, a cross-section of the composite is chosen that contains the same area fraction of particles as the volume fraction of particles in the composite. Finite element analyses are then performed on this square RVE assuming a state of plane strain. The stress-strain equation (3) can be written in planar or two-dimensional form as

$$\begin{bmatrix} \langle \epsilon_{11} \rangle_{\mathrm{V}} \\ \langle \epsilon_{22} \rangle_{\mathrm{V}} \\ 2 \langle \epsilon_{12} \rangle_{\mathrm{V}} \end{bmatrix} = \begin{bmatrix} 1/\widehat{E_{11}^{\mathrm{eff}}} & -\widehat{\nu_{21}^{\mathrm{eff}}}/\widehat{E_{21}^{\mathrm{eff}}} & 0 \\ -\widehat{\nu_{12}^{\mathrm{eff}}}/\widehat{E_{22}^{\mathrm{eff}}} & 1/\widehat{E_{22}^{\mathrm{eff}}} & 0 \\ 0 & 0 & 1/G_{12}^{\mathrm{eff}} \end{bmatrix} \begin{bmatrix} \langle \sigma_{11} \rangle_{\mathrm{V}} \\ \langle \sigma_{22} \rangle_{\mathrm{V}} \\ \langle \sigma_{12} \rangle_{\mathrm{V}} \end{bmatrix}$$
(4)

where $\widehat{E_{11}^{\text{eff}}}$, $\widehat{E_{22}^{\text{eff}}}$, $\widehat{\nu_{21}^{\text{eff}}}$, and $\widehat{\nu_{12}^{\text{eff}}}$ are two-dimensional Young's moduli and Poisson's ratios and different from their three-dimensional counterparts. A brief explanation of two-dimensional elastic moduli is given in Appendix A.

Uniform displacements are applied to the '1' and '2' directions of the RVE and periodic displacements are enforced along the remainder of the boundary to arrive at uniaxial average stresses and the corresponding average strains in the RVE. The effective moduli are calculated using equation (4) and the directional moduli are averaged to arrive at a mean effective Young's modulus (E_{eff}^{2D}) and a mean effective Poisson's ratio (ν_{eff}^{2D}) for the RVE. These moduli can also be thought of as effective transverse moduli of a composite containing unidirectional cylinders.

It is assumed that the transverse moduli are equal to the two-dimensional apparent moduli of an isotropic, homogeneous material subjected to plane strain. Since equation (4) is a two-dimensional stress-strain law, the two-dimensional moduli have to be converted to three-dimensional moduli using the relations [3]

$$\nu_{\rm eff} = \nu_{\rm eff}^{\rm 2D} / (1 + \nu_{\rm eff}^{\rm 2D})$$

$$E_{\rm eff} = E_{\rm eff}^{\rm 2D} [1 - (\nu_{\rm eff})^2], \qquad (5)$$

where ν_{eff} is the effective Poisson's ratio in three dimensions and E_{eff} is the three-dimensional effective Young's modulus.

3 Validation of approach

3.1 Two-dimensional FEM vs. differential effective medium estimates

The differential effective medium (DEM) approach [1, 2] has been found to provide excellent estimates of elastic properties of particulate composites [2]. To determine if the two-dimensional finite element approach provides reasonable estimates of three-dimensional effective elastic properties, finite element analyses were performed on the two-dimensional RVEs containing 10% to 92% by volume of circular particles that are shown in Figure 1. The particles were assigned a Young's modulus of 100,000 MPa and a Poisson's ratio of 0.2. The Young's modulus of the binder was varied from 1 MPa to 10,000 MPa in multiples of 10 and the binder Poisson's ratio was chosen to be 0.49. The effective properties predicted by the finite element approach were then compared with DEM estimates.

In the RVEs shown in Figure 1, circular particles were placed sequentially at random locations in each RVE such that no two particles were in contact. The particle size distribution in each RVE was based on that of the dry blend of PBX 9501 [4]. The planar moduli obtained from the finite element calculations were converted into three-dimensional moduli using equations 5. Figure 2(a) shows effective three-dimensional Young's moduli of the RVEs from finite element (FEM) and differential effective medium (DEM) calculations. Figure 2(b) shows the corresponding three-dimensional Poisson's ratios. The solid lines in the figures are lines of constant modulus contrast between particles and binder and represent the effective elastic property calculated using DEM. The finite element results are shown as squares.

The FEM and the DEM predictions are seen to agree remarkably well for all modulus contrasts and for all the simulated volume fractions of particles, implying that the two-dimensional FEM approach described in the previous section gives reasonable estimates of effective elastic properties over a considerable range of volume fractions and modulus contrasts.

3.2 Two-dimensional vs. three-dimensional FEM estimates

To obtain a more direct estimate of the effectiveness of the two-dimensional FEM approach, a second set of finite element simulations was performed on two- and three-dimensional RVEs containing particle volume fractions of 0.70, 0.75, and 0.80. The two-dimensional RVEs are shown in Figure 3(a) and the three-dimensional RVEs are shown in

Figure 3(b). The Young's modulus used for the particles was 15,300 MPa and the Poisson's ratio was 0.32. The Young's modulus of the binder was 0.7 MPa and the Poisson's ratio was 0.49. These values correspond to the moduli of HMX and the binder of PBX 9501 at room temperature and low strain rate [5, 6].

For the two-dimensional simulations, each RVE was discretized using six-noded triangles and approximately 60,000 nodes. Displacement boundary conditions were applied and the average stresses and strain were used to calculate two-dimensional effective Young's moduli and Poisson's ratios. The two-dimensional moduli were then converted into three-dimensional moduli using equations 5. The three-dimensional RVEs were discretized using 10-noded tetrahedral elements with a total of around 100,000 nodes. A uniform displacement was applied perpendicular to one of the faces of the RVE while the remaining faces were constrained to displace in a periodic manner. The three-dimensional Young's modulus and Poisson's ratio were directly calculated from the average stresses and strains for these three-dimensional models.

Figure 4(a) shows the predicted effective Young's moduli of the two- and three-dimensional RVEs shown in Figure 3. Though the three-dimensional models predict higher values of Young's modulus than the two-dimensional models, the difference between the two- and three-dimensional estimates of Young's modulus is small relative to the modulus contrast between the particles and the binder. Figure 4(b) shows the effective Poisson's ratio for the twoand three-dimensional finite element models. The three-dimensional models predict lower values of Poisson's ratio than the two-dimensional models. Both two- and three-dimensional models predict a sharp decrease in Poisson's ratio with increasing particle volume fraction. These results show that the two-dimensional FEM approach can be used to obtain acceptable estimates of effective elastic properties of random particulate composites and hence as a substitute for detailed three-dimensional calculations.

4 Modeling polymer bonded explosives

A micrograph of the polymer bonded explosive PBX 9501 [7] is shown in Figure 5. The HMX particles are shown to be irregularly shaped and present in a large number of sizes. Two length scales can be identified from the micrograph. The first is the scale of the larger particles that occupy most of the volume. The second scale is that of the particles filling the interstitial spaces between the larger particles. Because of these two different length scales, it is extremely

difficult to use a digital image at a single scale to generate two-dimensional microstructures of PBX 9501 or other PBXs.

Most micromechanical calculations for PBXs have been carried out using subgrid models that use simplified models of the microstructure (for example, spherical grains coated with binder or spherical voids in an effective PBX material [8]). Closed form solutions from these simple models have been used to provide properties for macroscopic simulations. More detailed calculations have used microstructures containing ordered arrays of circles or polygons in two or three dimensions to model PBXs [9, 10]. These models do not reflect the microstructure of PBXs and hence have limited use for predicting thermoelastic properties. Better two-dimensional approximations of the microstructure have been constructed from digital images of the material and used by Benson and Conley [11] to study some aspects of the micromechanics of PBXs. However, such microstructures are extremely difficult to generate and require state-of-the-art image processing techniques and excellent images to accurately capture details of the generate three-dimensional microstructures containing spheres and oriented cubes that appear to represent PBX microstructures well. However, the generation of a single realization of these microstructures is very time consuming and often leads to a maximum packing fraction of about 70%. Periodicity is also extremely difficult to maintain in the RVEs generated by this method.

One of the goals of this work was to explore a fast, yet accurate, means of predicting the effective elastic properties of PBXs. With this goal in mind, accurate representation of the microstructure of PBXs was foregone. Instead, the explosive crystals were modeled using circles or squares.

Both manually and automatically generated two-dimensional RVEs of PBX 9501 are discussed in this section. The effective elastic moduli of these RVEs from finite element calculations are then compared with experimentally determined moduli of PBX 9501. As in the previous section, the particles in the RVEs represent HMX and have a Young's modulus of 15,300 MPa and a Poisson's ratio of 0.32 [5] and the binder has a Young's modulus of 0.7 MPa and a Poisson's ratio of 0.49 [6]. The effective properties computed from these component properties are compared with the Young's modulus of 1,013 MPa and Poisson's ratio of 0.35 [6] of PBX 9501.

4.1 Manually generated microstructures

Figure 6 shows six two-dimensional microstructures representing PBX 9501. Each RVE is filled with particles of various sizes since PBXs are typically a mixture of coarse and fine grains with the finer grains forming a filler between coarser grains. The volume fractions of particles in each of these models is $90\pm0.5\%$. All the models possess square symmetry. The RVEs have also been designed so that particle-particle contact is avoided. Finite element simulations were performed on these RVEs using six-noded triangular elements such that the circular particles were discretized accurately. The approach discussed in Section 2 was used to determine the effective Young's modulus and Poisson's ratios of these RVEs.

Table 1 shows the effective Young's modulus and Poisson's ratios of the six RVEs. The values of the effective Young's modulus range from 42 MPa to 192 MPa, with a mean of 132 MPa and a standard deviation of 54 MPa. In comparison, the Young's modulus of PBX 9501 is 1,013 MPa; around 500% to 800% of that predicted using the six RVEs. Among the six RVEs, the Young's modulus appears to be higher for the models with lower amounts of binder along the edges of the RVE. Models 1 through 3 have a single large particle and many smaller particles and show approximately the same effective behavior. Model 4, with a smaller ratio between the radius of the largest and the smallest particles, has a lower effective Young's modulus than the mean value.

The effective Poisson's ratios of the six RVEs range from 0.25 to 0.34, with a mean of 0.33. The mean Poisson's ratio of the RVEs is not much different from the measured value for PBX 9501. For models 1, 2, and 3, the effective Poisson's ratio is within 10% of that of PBX 9501. However, the Poisson's ratio of model 4 is 25% higher and those of models 5 and 6 are 20% and 28% lower than the Poisson's ratio of PBX 9501, respectively. In comparison, the two-dimensional Poisson's ratios of models 4, 5, and 6 are 0.79, 0.39, and 0.33, respectively, whereas that of PBX 9501 is 0.54. Since these two-dimensional values reflect the actual strains obtained from the two-dimensional finite element calculations, it is clear that when compared to PBX 9501, model 4 is too compliant while models 5 and 6 are too stiff. These observations are also attributable to the amount of binder along the edge of a RVE.

On average, the FEM estimate of Young's modulus is around 13% of the experimentally determined value for PBX 9501. The reason for this difference could be that preferential stress paths (stress-bridging) in the microstructure of PBX 9501 lead to increased stiffness. Results shown in Figure 4 indicate that the difference between estimates from two- and three-dimensional models is not large. Hence, it is unlikely that the considerably lower stiffness of the six

model RVEs compared to PBX 9501 is due to the use of two-dimensional models.

It is possible that the Young's modulus is underestimated by the six RVEs because the volume fraction of particles in each of these microstructures is lower than 92%. Figure 7(a) shows a model containing 92% particles by volume that is a modified version of model 6 in Figure 6. The effective Young's modulus of the RVE containing 92% particles is 218 MPa and the effective Poisson's ratio is 0.28. In comparison, model 6 contains around 90% particles by volume and has an estimated Young's modulus of 192 MPa and a Poisson's ratio of 0.25. Though there is some increase in the Young's modulus due to increase in particle volume fraction, the value is still around 20% that of PBX 9501. Hence, the volume fraction cannot be the only factor leading to underestimation of the Young's modulus by the manually generated microstructures.

If a 256×256 square grid is overlaid on top of the model shown in Figure 7(a) and cells in the grid are assigned HMX properties if they contain more than 50% particle and binder properties otherwise (referred to as the "square grid overlay method"), the new microstructure shown in Figure 7(d) is obtained. The RVE in Figure 7(d) was modeled using 256×256 four-noded square finite elements. The modified model predicts a Young's modulus of 800 MPa and a Poisson's ratio of 0.14. The modulus is now closer to that of PBX 9501 but the Poisson's ratio is much lower.

The stiffer response of the model shown in Figure 7(d) is partially due to increased stiffness of four-noded finite elements. To eliminate the possibility that the stiffer response of the modified model is due to element locking caused by the nearly incompressible binder, the binder was also modeled as a two-parameter Mooney-Rivlin rubber instead of a linear elastic material. An incremental analysis using the Mooney-Rivlin material model yielded values of Young's modulus and Poisson's ratio that were within 5% of those for the linear elastic models. This result implies that the difference between the effective properties of the RVEs in Figures 7(c) and 7(d) is primarily due to the slight difference in microstructure. The same behavior has also been observed for all the models shown in Figure 6.

The model in Figure 7(d) has a Young's modulus that is four times higher than that of the model in Figure 7(c). This result suggests that the square grid overlay method can lead to the automatic incorporation of preferential stress paths into RVEs containing high volume fractions of particles. In addition, it is easier to generate a square mesh and use the square grid overlay method than to model circular particles using triangular elements. Hence, the square grid overlay method is used to discretize the randomly generated microstructures based on the actual particle size distribution of PBX 9501 discussed in the next section.

The manually generated microstructures were based on a qualitative assessment of the particle size distribution of PBX 9501 without regard for the actual size distribution. In addition, particles in the RVEs were not allowed to come into direct contact leading to a gross underestimation of the effective Young's modulus. The first of these issues is addressed in the following section where the actual particle size distribution of PBX 9501 is used to generate model microstructures. The particle contact problem is addressed by approximating the model microstructures using the square grid overlay method.

4.2 Randomly generated microstructures

The preferred method for generating close packed microstructures from a set of particles is to use Monte Carlo based molecular dynamics techniques [13] or Newtonian motion based techniques [14]. In both methods, a distribution of particles is allocated to the grid points of a rectangular lattice using a random placement method. Molecular dynamics simulations or Newtonian dynamics calculations are then carried out on the system of particles to reach the packing fraction that corresponds to equilibrium. A weighted Voronoi tessellation [15] is then carried out on the particles with the weights determined by the sizes of the particles. The particles are next moved towards the center of the packing volume while maintaining that they remain inside their respective Voronoi cells. The process is repeated until all the particles are as tightly packed as possible. Periodicity of the particles at the boundaries is maintained by specifying extra particles at the boundaries that move in and out of the volume. This process, with some modifications, has been the only efficient method of generating close packed systems of particles. It is also quite time consuming to generate a tight packing.

In two dimensions, a faster method can be used for generating particle distributions, that is random sequential packing. The largest particles are placed randomly in the volume followed by progressively smaller particles. If there is any overlap between a new particle and the existing set, the new particle is moved to a new position. If a particle cannot be placed in the volume after a certain number of iterations, the next lower sized particle is chosen and the process is continued until the required volume fraction is achieved. Though this method does not preserve the particle size distributions as accurately as the Monte Carlo based molecular dynamics methods, it is much faster and can be used to generate high packing fractions in two dimensions without particle locking. In three dimensions, this method

is highly inefficient and packing above 60% is extremely time consuming to achieve.

4.2.1 Circular particles - PBX 9501 dry blend

HMX particle size distributions of the dry blend of PBX 9501 have been listed by Wetzel [6] and Rae et al. [16]. The coarse and fine particles are blended in a ratio of 1:3 by weight and compacted to form PBX 9501. Four microstructures based on the particle size distribution of the dry blend are shown in Figure 8. The number of particles used for the four microstructures are 100, 200, 300, and 400. The RVE widths are 0.65 mm, 0.94 mm, 1.13 mm and 1.325 mm, respectively. The particles occupy a volume fraction of about 85-86%. The remaining volume is assumed to be occupied by a mixture of binder and fine particles of HMX that are well separated in size from the smallest particles shown in the RVEs. This 'dirty' binder contains around 36% particles by volume.

Particles in the RVEs were assigned HMX properties and the elastic properties of the dirty binder were calculated using the differential effective medium approximation [2]. The Young's modulus of the dirty binder used in the calculations was 2.0816 MPa and the Poisson's ratio was 0.4813. Two sizes of square grids were used for overlaying on the RVEs: 256×256 and 350×350. The square grid overlay method was applied to assign materials to grid cells. Each cell in the grid was modeled using a four-noded finite element. Table 2 shows the effective Young's modulus and Poisson's ratio predicted for the four models of the dry blend of PBX 9501.

The FEM calculations overestimate the effective Young's moduli of PBX 9501 by 200% to 400% if the 256×256 grid is used. If the 350×350 grid is used the effective Young's moduli vary from 100% to 300% of that of PBX 9501. The effective Poisson's ratio is underestimated considerably in both cases. The stiffer response of these RVEs is partly due to the creation of continuous stress paths across a RVE when a regular grid is overlaid on the RVE and partly because four-noded elements are inherently stiffer [17]. It can also be seen that the effective Young's modulus increases as the number of particles in the RVE increases. This is because the same grid has been used for the four microstructures, leading to poorer resolution of the geometry with increasing particle density per grid cell.

4.2.2 Circular particles - pressed PBX 9501

Figure 9 shows four RVEs based on the particle size distribution of pressed PBX 9501 [7]. The pressing process leads to particle breakage and hence a larger volume fraction of smaller sized particles. Fewer larger sized particles remain

as is reflected in the generated microstructures containing 100, 200, 500, and 1000 particles. In this case, the RVE widths are 0.36 mm, 0.42 mm, 0.535 mm, and 0.68 mm, respectively. Thus, the 1000 particle RVE for the pressed piece has dimensions similar to the 100 particle RVE for the dry blend. The size of the RVE that can be adequately discretized is therefore smaller for the pressed piece. Each RVE was discretized into both 256×256 and 350×350 four-noded elements. Each element was assigned material properties according to the square grid overlay method.

The particles in the RVEs occupy volume fractions from 0.86 to 0.89 and the target volume fraction of 0.92 is not attained in any of the RVEs. A dirty binder, whose properties were calculated using the differential effective medium approach, was used in the effective stiffness calculations. The effective moduli of the dirty binder for the four models are shown in Table 3. The effective Young's modulus and Poisson's ratio of the four RVEs from FEM calculations are shown in Table 4. The 256×256 element models overestimate the Young's modulus of PBX 9501 by factors increasing from 3 to 6 with increasing RVE size. The estimates from the 350×350 element models are lower but still 2 to 5 times higher than the Young's modulus of PBX 9501. The estimated Poisson's ratios are quite low compared to that of PBX 9501.

The four models based on pressed PBX 9501 predict Young's moduli that are 1.5 to 2 times higher than values predicted by models based on the dry blend of PBX 9501. For the 100 and 200 particle pressed PBX 9501 models, the single large particle contributes considerably to the stiffer response. For the 500 and 1000 particle pressed PBX 9501 models, errors in the discretization of particle boundaries lead to additional stress bridging paths and hence a stiffer response is obtained.

4.2.3 Square particles - pressed PBX 9501

With an increase in particle volume fraction, there is an increase in the number of particle-particle contacts in particulate composites. If the particles in a RVE of such a material are circular, triangular elements cannot be used to discretize the RVE because of poor element shapes in regions of contact. Additionally, a rectangular grid cannot represent the geometry of circular particles accurately. An alternative is to use square particles that are aligned with a rectangular grid to represent the microstructure.

The particles shown in the three microstructures in Figure 10 are based on the size distribution of pressed PBX 9501. These distributions have been generated by placing square particles in a random sequential manner in a square

grid. The smallest particles occupy a single subcell of the grid. Larger particles are chosen from the particle size distribution so that they fit into an integer multiple of the grid size.

In the three models shown in Figure 10, the particle size distribution for the pressed piece is truncated so that the smallest (\leq 30 microns) particle sizes in the distribution are not used in order that the grid size does not become too large. The RVEs are filled with particles to volume fractions of about 86-87%. The remaining volume is assumed to be occupied by a dirty binder. The number of particles in the first model is 700 and the RVE width is around 3.6 mm. The second model contains 2,800 particles and the RVE width is about 5.3 mm, while the third model contains 11,600 particles and has a width of 9 mm. Note that these RVEs are considerably larger than those used for the circular particles. Smaller RVEs are not used because of the difficulties associated with fitting particles into integer multiples of subcell widths. The properties of the dirty binder for the three models are shown in Table 5.

Finite element calculations were performed on the three models using regular grids of 256×256 square elements. Table 6 shows the effective Young's modulus and Poisson's ratio obtained from the three RVEs. The FEM estimates of Young's modulus are 9 times higher than the Young's modulus of PBX 9501. The higher stiffness obtained from the FEM calculations is partly because the large number of contacts between particles lead essentially to a continuous particle phase containing pockets of binder.

Micrographs of PBX 9501 show that there is considerable damage in the particles, binder and the particle-binder interface [16]. Better estimates of the effective properties can probably be obtained by incorporating damage in the models of PBX 9501 discussed above. However, this issue is not explored in this work because the amount and type of damage is difficult to quantify in polymer bonded explosives.

5 Effective moduli of PBX 9501

Of the various microstructures of PBX 9501 explored in the previous section, the best estimate of the Young's modulus of PBX 9501 is provided by the 100 particle model of the dry blend of PBX 9501 shown in Figure 8, overlaid by a 350×350 grid. The effective properties of PBX 9501 shown in this section have been calculated at different temperatures and strain rates using the 100 particle model of Figure 8. Instead of the experimentally determined values of moduli of HMX, data from molecular dynamics (MD) simulations [18] have been used because estimates

using MD data of the Young's modulus of PBX 9501 at room temperature and low strain rate are slightly closer to the experimental value than estimates calculated using the experimentally determined modulus of HMX.

The Young's modulus of HMX from MD simulations is 17,700 MPa and the Poisson's ratio is 0.21 compared to a Young's modulus of 15,300 MPa and a Poisson's ratio of 0.32 from experimental data. The Young's modulus of HMX is assumed constant at the temperatures and strain rates considered.

The PBX 9501 binder data collected from various sources [19, 20, 6, 21] are listed in Table 7. The data are sorted in order of decreasing temperature followed by increasing strain rate. As shown in Table 7, the Young's modulus of the binder generally increases with increase in strain rate and with decrease in temperature though some of the available data do not follow this trend. Since values for the Poisson's ratio of the binder are not available, a value of 0.49 has been used for all cases. However, the value is likely to be lower near the glass transition temperature of estane (around -33°C). As before, a dirty binder has been used for the grid cells not fully occupied by particles. The differential effective medium approximation [2] has been used to calculate the effective properties of the dirty binder using the moduli of HMX and the binder. Table 7 also shows the dirty binder properties used in the simulations. It is interesting to note that the Poisson's ratio of the dirty binder does not change significantly even though the Young's modulus can vary considerably depending on the modulus of the PBX 9501 binder.

Table 8 shows the effective properties of the model RVE computed using finite elements along with the available experimental data on PBX 9501. The experimental data are within 15% of the finite element estimates for temperatures close to 25°C and at low strain rates. Good agreement is also observed for the data near 16°C and at high strain rates. However, at 0°C and a strain rate of 2200/s the experimental value is around 2 times the predicted values of Young's modulus while at -20°C and high strain rate, the experimental value is half the estimate. Experimental data on the Poisson's ratio of PBX 9501 are available only at 25°C and 0.005/s strain rate. The predicted Poisson's ratio under these conditions is considerably lower that the experimental value. Since the Poisson's ratio is highly sensitive to numerical error [22], more accurate numerical calculations may be required to resolve this issue.

These results show that, based on existing data on PBX 9501, it is not possible to conclude that the effective moduli of PBX 9501 can be predicted accurately if the moduli of its constituents are known for various temperatures and strain rates. However, the results do show that for certain RVEs, close approximations to the effective Young's modulus of PBX 9501 can be obtained from two-dimensional finite element simulations.

6 Summary and conclusions

A two-dimensional finite element based method for approximating the effective elastic moduli of particulate composites has been presented. This approach has been applied to representative volume elements (RVEs) containing circular particles for volume fractions from 0.1 to 0.92. The estimated Young's moduli and Poisson's ratios have been found to closely approximate those from differential effective medium approximations. Comparisons with three-dimensional finite element simulations have also shown that the two-dimensional approach provides good approximations for RVEs containing polydisperse spherical particles. The estimates of Young's modulus from three-dimensional models have been found to be slightly higher than from two-dimensional models. On the other hand, the Poisson's ratios from three-dimensional models have been found to be lower than estimates from two-dimensional models.

Since polymer bonded explosives such as PBX 9501 contain two widely separated particle sizes, a number of manually generated microstructures of PBX 9501 have been simulated. The models were designed to contain a few large particles and a larger number of smaller interstitial particles while avoiding particle-particle contact. Such models have been found to underestimate the Young's modulus of PBX 9501 considerably when discretized with triangular elements. However, when the same models are discretized with square elements, considerably different estimates of Young's modulus are obtained depending on the degree of discretization. Hence, it is extremely difficult to determine an appropriate RVE for high modulus contrast and high volume fraction particulate composites that has the optimal size, number of particles, particle shapes and size distributions. The RVE also has to be such that it can be easily discretized using elements that are accurate and relatively computationally inexpensive.

Randomly generated microstructures based on the particle size distribution of PBX 9501 show that the size of the RVE plays a lesser role in the determination of the effective Young's modulus than the amount of discretization used, even for highly refined meshes. If aligned square particles are used instead of circular particles, the predicted moduli are considerably higher than the experimental moduli because contacts between particles increase dramatically. It is also observed that the numerical simulations consistently underestimate the effective Poisson's ratio. Since the Poisson's ratio is highly sensitive to numerical error, accurate numerical simulations have to be performed to resolve this issue.

Simulations of PBX 9501 for various temperatures and strain rates suggest that if a RVE is chosen that predicts

a reasonable value of Young's modulus at a given temperature and strain rate, it can be used to obtain acceptable estimates at other temperatures and strain rates. Further experimental data are required to confirm this finding.

Acknlowledgements

This research was supported by the University of Utah Center for the Simulation of Accidental Fires and Explosions (C-SAFE), funded by the Department of Energy, Lawrence Livermore National Laboratory, under subcontract B341493.

A Two- and Three-Dimensional Moduli

The determination of the effective properties of random particulate composites using numerical techniques requires the use of a three-dimensional representative volume element (RVE). If a two-dimensional RVE is selected, any plane strain representation immediately implies that the material is composed of unidirectional cylindrical particles. On the other hand, if a plane stress representation is used, the physical interpretation of the composite is a thin sheet cut from the particulate composite.

One of the intents of this work has been to show that acceptable estimates of the effective elastic moduli of particulate composites can be obtained from two-dimensional plane strain calculations of the stress and strain fields. However, two-dimensional calculations in a single plane of the composite lead to two-dimensional or planar effective elastic moduli. For example, if a uniform uniaxial displacement u_1 is applied to a unit square of an isotropic, homogeneous, linear elastic material with Young's modulus E and Poisson's ratio ν in plane strain, the resulting reaction force is F_1 and the displacement perpendicular to the direction of the applied displacement is $-u_2$. Since the square is of unit size, the nonzero strains are $\epsilon_{11} = u_1$ and $\epsilon_{22} = -u_2$. The nonzero stresses are $\sigma_{11} = F_1$ and $\sigma_{33} = \nu F_1$, the latter obtained from the constitutive relation

$$\epsilon_{ij} = (1/E)[(1+\nu)\sigma_{ij} - \nu\sigma_{kk}\delta_{ij}] \ i, j, k = 1, 2, 3.$$
(6)

Note that E and ν are three-dimensional or true linear elastic moduli. It can be shown that the apparent Poisson's ratio

in the plane $(\epsilon_{22}/\epsilon_{11})$ is given by

$$\nu_{2D} = \epsilon_{22}/\epsilon_{11} = u_2/u_1 = \nu/(1-\nu) \tag{7}$$

and the apparent Young's modulus in the plane $(\sigma_{11}/\epsilon_{11})$ is given by

$$E_{2D} = \sigma_{11}/\epsilon_{11} = F_1/u_1 = E/(1-\nu^2)$$
(8)

These plane moduli, E_{2D} and ν_{2D} , are referred to as two-dimensional moduli following Jun and Jasiuk [3] and Torquato [23]. The reason for such a name is that these apparent moduli are the same as those obtained if the constitutive equations are expressed, in two-dimensional form, as

$$\epsilon_{ij} = (1/E_{2D})[(1+\nu_{2D})\sigma_{ij} - \nu_{2D}\sigma_{kk}\delta_{ij}] \ i, j, k = 1, 2.$$
(9)

The results presented in this work suggest that these relations between two- and three-dimensional elastic moduli (which are exact only for isotropic, homogeneous, linear elastic materials) can be used to obtain reasonable approximations of three-dimensional elastic moduli of random particulate composites from two-dimensional numerical simulations.

References

- J. G. Berryman and P. Berge. Critique of two explicit schemes for estimating elastic properties of multiphase composites. *Mech. Mater.*, 22:149–164, 1996.
- [2] K. Z. Markov. Elementary micromechanics of heterogeneous media. In K. Z. Markov and L. Preziosi, editors, *Heterogeneous Media : Micromechanics Modeling Methods and Simulations*, pages 1–162. Birkhauser, Boston, 2000.
- [3] S. Jun and I. Jasiuk. Elastic moduli of two-dimensional composites with sliding inclusions a comparison of effective medium theories. *Int. J. Solids Struct.*, 30(18):2501–2523, 1993.

- [4] C. B. Skidmore, D. S. Phillips, S. F. Son, and B. W. Asay. Characterization of HMX particles in pbx 9501. In *Proc., Topical Conference on Shock Compression of Condensed Matter*, pages 579–582, Los Alamos, New Mexico, 1997. American Institute of Physics.
- [5] J. M. Zaug. Elastic constants of β-HMX and tantalum, equations of state of supercritical fluids and fluid mixtures and thermal transport determinations. In *Proc.*, *11th International Detonation Symposium*, pages 498–509, Snowmass, Colorado, 1998.
- [6] B. J. Wetzel. Investigation of the creep behavior of nonlinear viscoelastic simulant materials for high explosives. Master's thesis, California Institute of Technology, Pasadena, California, 1999.
- [7] C. B. Skidmore, D. S. Phillips, P. M. Howe, J. T. Mang, and J. A. Romero. The evolution of microstructural changes in pressed HMX explosives. In *Proc.*, *11th International Detonation Symposium*, pages 556–564, Snowmass, Colorado, 1998.
- [8] J. Massoni, R. Saurel, G. Demol, and G. Baudin. A micromechanic model for shock to detonation transition of solid explosives. In *Proc. 11th International Detonation Symposium*, pages 735–744, Snowmass, Colorado, 1998.
- [9] M. R. Baer, M. E. Kipp, and F. van Swol. Micromechanical modeling of heterogeneous energetic materials. In Proc. 11th International Detonation Symposium, pages 788–801, Snowmass, Colorado, 1998.
- [10] C. Hubner, E. Geissler, P. Elsner, and P. Eyerer. The importance of micromechanical phenomena in energetic materials. *Propellants, Explosives, Pyrotechnics*, 24:119–125, 1999.
- [11] D. J. Benson and P. Conley. Eulerian finite-element simulations of experimentally acquired HMX microstructures. *Modelling Simul. Mater. Sci. Eng.*, 7(3):333–354, 1999.
- M. R. Baer. Modeling heterogeneous reactive materials at the mesoscale. Technical Report SAND 2001-2372J, Sandia National Laboratories, Albuquerque, New Mexico, 2001.
- [13] M. Tanemura. Models and simulations of random structure particles. *Acta Stereologica*, 11(Suppl 1):41–52, 1992.

- [14] P. Stroeven and M. Stroeven. Assessment of packing characteristics by computer simulation. Cement and Concrete Research, 29:1201–1206, 1999.
- [15] F. Aurenhammer. Voronoi diagrams a survey of a fundamental geometric data structure. ACM Computing Surveys, 23(3):345–405, 1991.
- [16] P. J. Rae, H. T. Golrein, S. J. P. Palmer, J. E. Field, and A. L. Lewis. Quasistatic studies of the deformation and failure of β-HMX based polymer bonded explosives. *Proc. R. Soc. Lond. A*, 458:743–762, 2002.
- [17] K.-J. Bathe. Finite Element Procedures. Prentice-Hall, 1997. p. 338-388.
- [18] T. D. Sewell and R. Menikoff. Elastic coefficients and sound speeds for HMX polymorphs from molecular dynamics simulations. Personal communication, 1999.
- [19] G. T. Gray III, D. J. Idar, W. R. Blumenthal, C. M. Cady, and P. D. Peterson. High- and low-strain rate compression properties of several energetic material composites as a function of strain rate and temperature. In *Proc.*, *11th International Detonation Symposium*, pages 76–84, Snowmass, Colorado, 1998.
- [20] J. J. Dick, A. R. Martinez, and R. X. Hixson. Plane impact response of PBX 9501 and its components below 2 GPa. Report LA-13426-MS, Los Alamos National Laboratory, New Mexico, 1998.
- [21] C. M. Cady, W. R. Blumenthal, G. T. Gray III, and D. J. Idar. Mechanical properties of plastic-bonded explosive binder materials as a function of strain-rate and temperature. In *Proc. Intl. Conf. on Fund. Issues and Appl. of Shock-Wave and High-Strain-Rate Phenomena (EXPLOMET 2000)*, Albuquerque, New Mexico, 2000.
- [22] A. P. Roberts and E. J. Garboczi. Computation of the linear elastic properties of random porous materials with a wide variety of microstructure. *Proc. R. Soc. Lond. A*, 458:1033–1054, 2002.
- [23] S. Torquato. Random Heterogeneous Materials: Microstructure and Macroscopic Properties. Springer-Verlag, New York, 2001. p. 595-619.
- [24] D. A. Wiegand. Mechanical failure of composite plastic bonded explosives and other energetic materials. In Proc., 11th International Detonation Symposium, pages 744–750, Snowmass, Colorado, 1998.

Figure captions

Figure 1. RVEs containing 10% to 92% by volume of circular particles. f_p is the volume fraction of particles in a RVE.

Figure 2. Comparison of finite element (FEM) and differential effective medium (DEM) predictions. E_b is the Young's modulus of the binder.

Figure 3. Two- and three-dimensional RVEs containing 70%, 75% and 80% particles by volume. f_p is the volume fraction of particles.

Figure 4. Two- and three-dimensional estimates of effective Young's modulus and Poisson's ratio.

Figure 5. Microstructure of PBX 9501 (adapted from [7]). The largest particles are around 300 microns in size.

Figure 6. Manually generated microstructures containing $\sim 90\%$ by volume of circular particles.

Figure 7. Microstructure containing 92% particles modeled with six-noded triangles and four-noded squares.

Figure 8. Circular particle models based on the dry blend of PBX 9501.

Figure 9. Circular particle models based on the particle size distribution of pressed PBX 9501.

Figure 10. Square particle model based on the size distribution of pressed PBX 9501.

Tables

	Expt.	xpt. Model RVE					Mean	Std. Dev.	
		1	2	3	4	5	6		
E (MPa)	1013	116	126	130	42	183	192	132	54
u	0.35	0.34	0.32	0.32	0.44	0.28	0.25	0.33	0.07

Table 1: Effective moduli of the six model PBX 9501 microstructures from FEM calculations six-noded triangular elements. E is the Young's modulus and ν is the Poisson's ratio.

Table 2: Effective elastic moduli of the four models of the dry blend of PBX 9501.

No. of	Size	Young's	Modulus (N	(IPa)	Poisson's Ratio		
Particles	(mm)	FE	EM	Expt.	FEM		Expt.
		256×256	350×350		256×256	350×350	
100	0.65	1959	968	1013	0.22	0.20	0.35
200	0.94	2316	1488	1013	0.23	0.23	0.35
300	1.13	2899	2004	1013	0.25	0.24	0.35
400	1.33	4350	2845	1013	0.25	0.25	0.35

Table 3: Material properties of the dirty binder for the four pressed PBX 9501 microstructures. f_p is the volume fraction of particles.

No. of	f_p	f_p	Properties of dirty binde	
Particles		in binder	E (MPa)	u
100	0.89	0.28	1.583	0.484
200	0.87	0.37	2.1395	0.481
500	0.86	0.43	2.713	0.478
1000	0.855	0.45	2.952	0.477

Table 4: Effective elastic moduli of the four models of pressed PBX 9501.

No. of	Size	Young's	Modulus (N	(Pa)	Poisson's Ratio		
Particles	(mm)	FEM		Expt.	FEM		Expt.
		256×256	350×350		256×256	350×350	
100	0.36	2925	1798	1013	0.23	0.14	0.35
200	0.42	3342	2408	1013	0.21	0.20	0.35
500	0.54	5256	3994	1013	0.25	0.23	0.35
1000	0.68	6171	4756	1013	0.25	0.25	0.35

No. of	f_p	f_p	Properties	of dirty binder
Particles		in binder	E (MPa)	u
700	0.868	0.39	2.358	0.4799
2800	0.866	0.40	2.448	0.4795
11600	0.863	0.42	2.588	0.4788

Table 5: Material properties of the dirty binder for the three PBX microstructures with square particles.

No. of Size Young's Modulus (MPa) Poisson's Ratio FEM (256×256) Expt. 0.35 Particles (mm) FEM (256×256) Expt. 700 9119 1013 0.26 3.6 9071 0.27 0.35 2800 5.3 1013 11600 9.0 9593 1013 0.27 0.35

Table 6: Effective stiffnesses of the model microstructures with square particles.

Temp.	Strain	HI	MX	PBX 950	1 Binder	'Dirty'	Binder
	Rate	Young's	Poisson's	Young's	Poisson's	Young's	Poisson's
		Modulus	Ratio	Modulus	Ratio	Modulus	Ratio
(°C)	(/s)	(MPa)		(MPa)		(MPa)	
25	0.005	17700	0.21	0.59 [6]	0.49	2.15	0.479
25	0.008	17700	0.21	0.73 [6]	0.49	2.66	0.479
25	0.034	17700	0.21	0.81 [6]	0.49	2.95	0.479
25	0.049	17700	0.21	0.82 [6]	0.49	2.99	0.479
25	2400	17700	0.21	300 [20]	0.49	1001	0.474
22	0.001	17700	0.21	0.47 [21]	0.49	1.71	0.479
22	1	17700	0.21	1.4 [21]	0.49	5.10	0.479
22	2200	17700	0.21	3.3 [21]	0.49	12.0	0.479
16	1700	17700	0.21	22.5 [19]	0.49	81.5	0.479
0	0.001	17700	0.21	0.85 [21]	0.49	3.10	0.479
0	1700	17700	0.21	246 [19]	0.49	833	0.475
0	2200	17700	0.21	4 [21]	0.49	14.6	0.479
-15	0.001	17700	0.21	1.4 [21]	0.49	5.10	0.479
-15	1	17700	0.21	5.7 [21]	0.49	20.7	0.479
-15	1000	17700	0.21	1600 [21]	0.49	4082	0.458
-20	0.001	17700	0.21	1.6 [21]	0.49	5.83	0.479
-20	1200	17700	0.21	1600 [21]	0.49	4082	0.458
-20	1700	17700	0.21	1333 [19]	0.49	3556	0.461
-40	0.001	17700	0.21	5.7 [21]	0.49	20.7	0.479
-40	0.001	17700	0.21	5.3 [19]	0.49	19.3	0.479
-40	1300	17700	0.21	1000 [21]	0.49	2838	0.464

Table 7: Material properties used to calculate the effective moduli of PBX 9501 for different temperatures and strain rates. Numbers in square brackets refer to the source of the binder data.

Temp.	Strain	FEM E	FEM Estimates		nents
	Rate	Young's	Poisson's	Young's	Poisson's
		Modulus	Ratio	Modulus	Ratio
(°C)	(/s)	(MPa)		(MPa)	
25	0.005	1001	0.19	1040 [24] ^a	-
25	0.01	1080	0.20	770 [20]	-
				1020 [19] ^b	-
25	0.034	1123	0.20	-	-
25	0.05	1129	0.20	1013 [6]	0.35
25	2400	11273	0.31	-	-
22	0.001	926	0.17	-	-
22	1	1399	0.23	-	-
22	2200	2050	0.26	-	-
16	1700	4981	0.30	4650 [19] ^c	-
0	0.001	1144	0.21	-	-
0	1700	10808	0.31	-	-
0	2200	2243	0.27	5480 [19]	-
-15	0.001	1399	0.23	-	-
-15	1	2652	0.28	-	-
-15	1000	14602	0.28	-	-
-20	0.001	1481	0.23	-	-
-20	1200	14602	0.28	-	-
-20	1700	14291	0.29	6670 [19] ^d	-
-40	0.001	2652	0.28	-	-
-40	0.001	2562	0.27	-	-
-40	1300	13778	0.29	12900 [19] ^d	-

Table 8: Effective Young's modulus from finite element simulations of a 100 particle model of the dry blend of PBX 9501. Numbers in square brackets refer to the source of the PBX 9501 data.

a - experimental data are for a strain rate of 0.001/s.

b - experimental data are for a strain rate of 0.011/s and a temperature of 27°C.

c - experimental data are for a strain rate of 2250/s and a temperature of 17°C.

d - experimental data are for a strain rate of 2250/s.

Figures

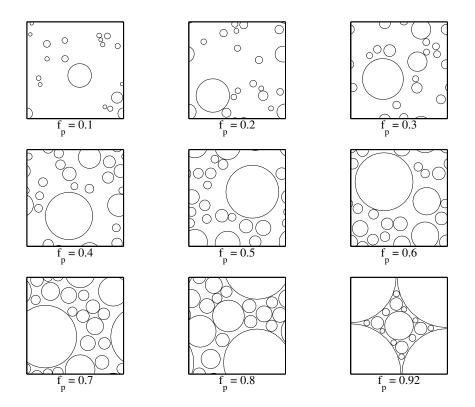


Figure 1: RVEs containing 10% to 92% by volume of circular particles. f_p is the volume fraction of particles in a RVE.

Figure 1.

Biswajit Banerjee and Daniel O. Adams

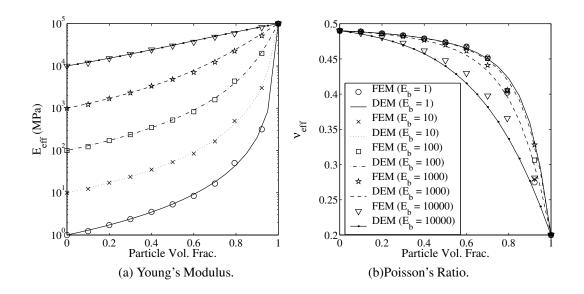


Figure 2: Comparison of finite element (FEM) and differential effective medium (DEM) predictions. E_b is the Young's modulus of the binder.

Figure 2.

Biswajit Banerjee and Daniel O. Adams

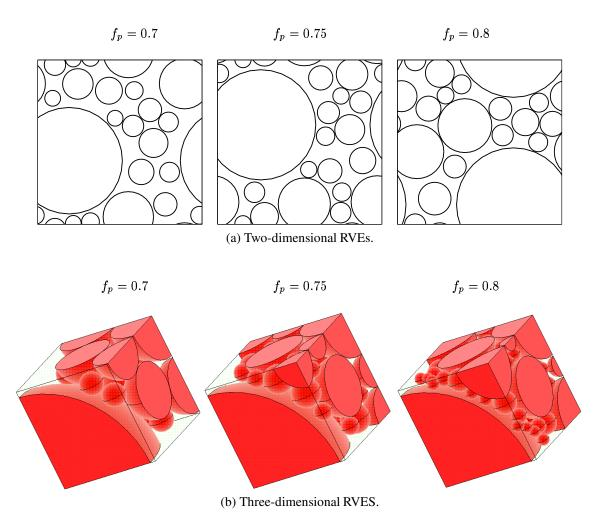


Figure 3: Two- and three-dimensional RVEs containing 70%, 75% and 80% particles by volume. f_p is the volume fraction of particles.

Figure 3.

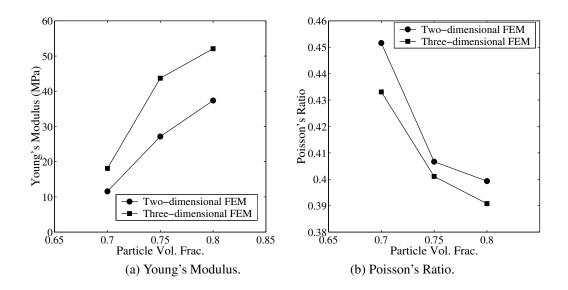


Figure 4: Two- and three-dimensional estimates of effective Young's modulus and Poisson's ratio.

Figure 4.




Figure 5: Microstructure of PBX 9501 (adapted from [7]). The largest particles are around 300 microns in size.

Figure 5.

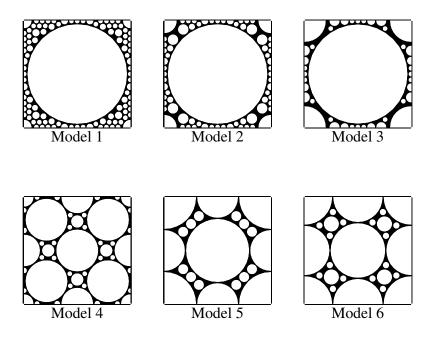


Figure 6: Manually generated microstructures containing $\sim 90\%$ by volume of circular particles.

Figure 6.

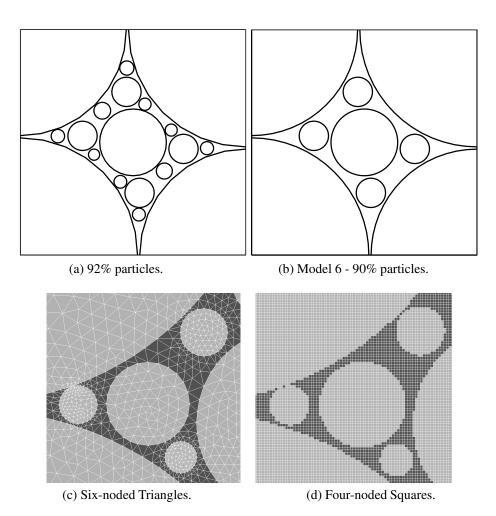


Figure 7: Microstructure containing 92% particles modeled with six-noded triangles and four-noded squares.

Figure 7.

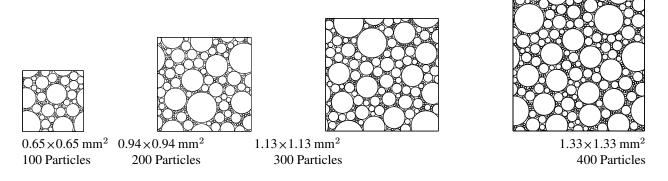


Figure 8: Circular particle models based on the dry blend of PBX 9501.

Figure 8.

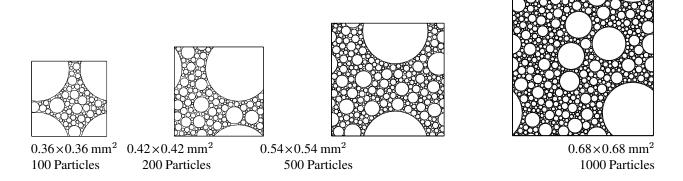



Figure 9: Circular particle models based on the particle size distribution of pressed PBX 9501.

Figure 9.





3.6×3.6 mm² 700 Particles

5.3×5.3 mm² 2800 Particles

9.0×9.0 mm² 11600 Particles

Figure 10: Square particle model based on the size distribution of pressed PBX 9501.

Figure 10.